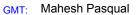


MONTHLY MEMBERSHIP PROGRESS REPORT

District 318 C

Results as of: 3/31/2014

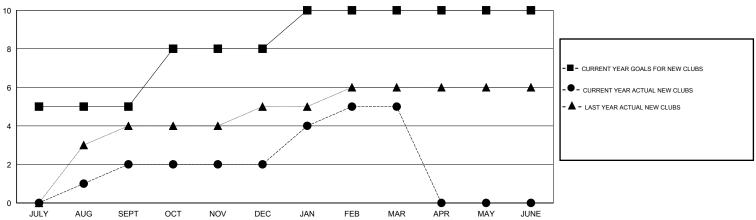


LOCATION INDIA

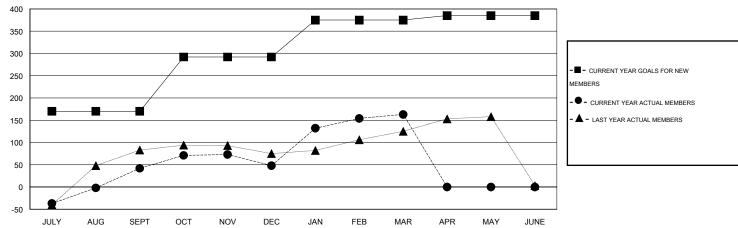
GMT CA 6

		Clubs			Members RESULTS FOR 2013-2014				
	RESU	LTS FOR 2013-2014							
QUARTER	NEW CLUB GOAL	ACTUAL NEW CLUBS	ACTUAL DROPPED CLUBS	ACTUAL NET GAIN/ LOSS	QUARTER	NEW MEMBER GOAL	ACTUAL TOTAL MEMBERS ADDED	ACTUAL DROPPED MEMBERS	ACTUAL NET GAIN/ LOSS
JULY/AUG/SEPT	5	2	1	1	JULY/AUG/SEPT	170	123	81	42
OCT/NOV/DEC	3	0	2	-2	OCT/NOV/DEC	122	71	65	6
JAN/FEB/MAR	2	3	0	3	JAN/FEB/MAR	83	146	31	115
APR/MAY/JUNE	0	0	0	0	APR/MAY/JUNE	10	0	0	0

GOALS AND ACTUAL NEW CLUBS CUMULATIVE



GOALS AND ACTUAL MEMBERS CUMULATIVE



DROPPED CLUBS: 3 DROPPED MEMBERS		65 CLUBS OF 107 ADDED 1 OR MORE NEW MEMBERS	GENDER DISTRIBUTION MALE 3,272 (93.06%) FEMALE 244 (6.94%)	
DECEASED CLUB CANCELLED	3 42	CLICK HERE FOR HEALTH ASSESSMENT DATA	FAMILY UNIT MEMBERS	444 214
OTHER	132		HEAD OF HOUSEHOLD	
TOTAL	177		NON-HEAD OF HOUSEHOLD	230